ESG Report
2021 VA

Right to Mobility



SWV(.





Table of Contents



1

W

Letter from our CEO

2



Major ESG Challenges Swvl ESG strategy; Right to Mobility

3.1



Humanizing the Daily Commute

3.2



Enabling our Societies

3.3



Caring for our Planet





Letter Market CEO



Mostafa KandilFounder & CEO

When I was a student, I grew increasingly frustrated with public transportation options, which presented a consistently unreliable and inconvenient rider experience, which was not always safe. I struggled to commute to my hometown on weekends to see my family, and I spent hours at the bus station waiting for a bus that never arrived. I also worried whenever my mother or sisters took a public bus, given the harassment women are often forced to endure on public transportation. Like so many others living, studying, and working in these markets, I found other private transportation options to be prohibitively expensive. I felt stuck – forced to rely on an inefficient public transportation system that often made me feel uneasy.

After graduating, I noticed additional deficiencies in existing mass transit systems. These included increased congestion, harmful environmental impacts, overcrowded buses and vans, persistent income uncertainty for minivan and bus drivers, and the rising cost of private ride-hailing options. It also became apparent that these mass transit issues reflected a widespread problem in developing markets, where governments spend billions of dollars. I believe Swvl represents strong ESG principles. As a starting point, it is essential to understand that public transportation is critical, particularly in developing markets. For most commuters in these markets, public transportation represents the only affordable way to commute to their job, school, be with family, and live an independent life.

Swvl understands how limiting life can be for those who cannot easily leave their homes, who cannot go where they want to go when they want to go. We are solving mass transit global challenges in a way that no other mobility company is. With our affordable, convenient, and safe transportation solutions, Swvl is helping realize social and economic equity for all while emphasizing safety and opportunity, not to mention the thousands of employment opportunities across developing markets that we have already created. Swvl has also helped reduce the carbon footprint of megacities in developing markets. Since its inception, Swvl estimates that its platform has reduced congestion by an estimated 14.4 million person-hours and prevented approximately 245 million pounds of CO2 emissions relative to single rider options. And we should recognize that Swvl has accomplished all of this in only four short years – with what we believe to be a fantastic trajectory moving forward.



ESG MACChallenges

Impact of public transport on individuals





3 in 5⁽¹⁾

Women report experiencing sexual harassment on public transport



18.2

Road related fatalities per 100,000 inhabitants (worldwide average)



~23mins

Maximum lateness across the public transport network in developing markets



~1.26km

Maximum walking distance to a bus-stop in developed markets

Impact of public transport on society



\$88b



annual cost of traffic in the US

~4%



cost of Cairo's congestion as percentage of Egypt's GDP

~14%



Gap between the median salary of a bus driver and the average employee in the US

Impact of public transport on our planet



~34b



metric tons of CO2 emissions in 2020





Gender based violence and harassment is a major concern across many developing markets' public transport.

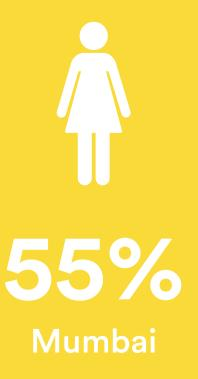


3 in 5 women report experiencing sexual harassment on public transport.









Traffic related deaths and injuries are a global concern

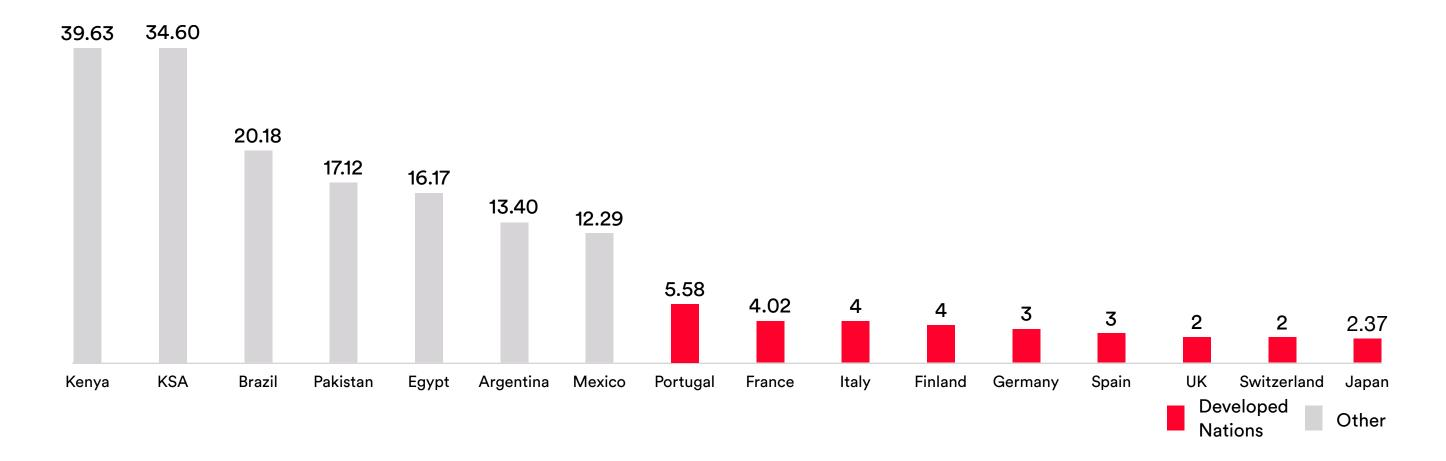


According to the World Health Organization, ~1.3m people die annually as a result of road traffic crashes; this is one death every 25 seconds

Road traffic accidents and fatalities disproportionately affect low- and middle-income countries, where 90% of global road deaths occur due to poor city infrastructure. In developing countries, death rates from road traffic injuries are 4X compared to the developed world.

A World Bank study also highlighted that reducing road traffic deaths and injuries could result in a 7-22% upside in per capita GDP growth over a 24-year period.

Age adjusted traffic related death rate, (per 100,000 population)



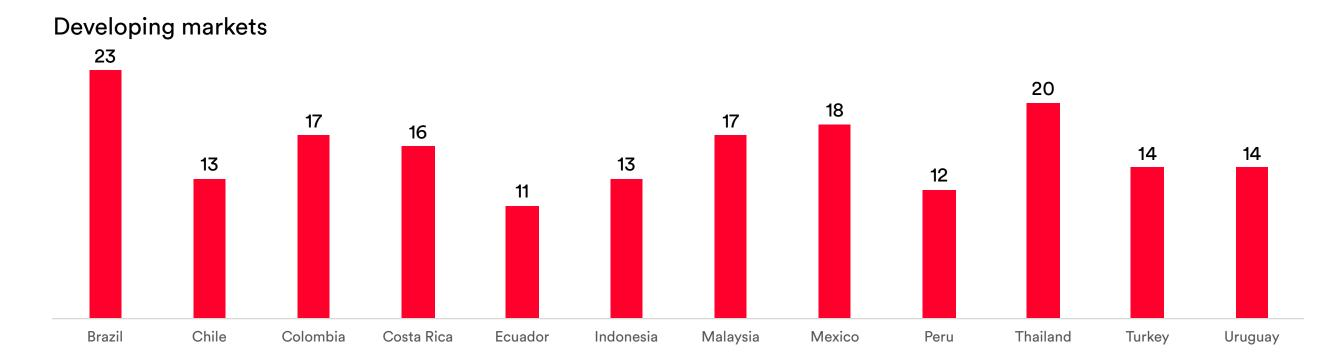
~11-23_{mins}



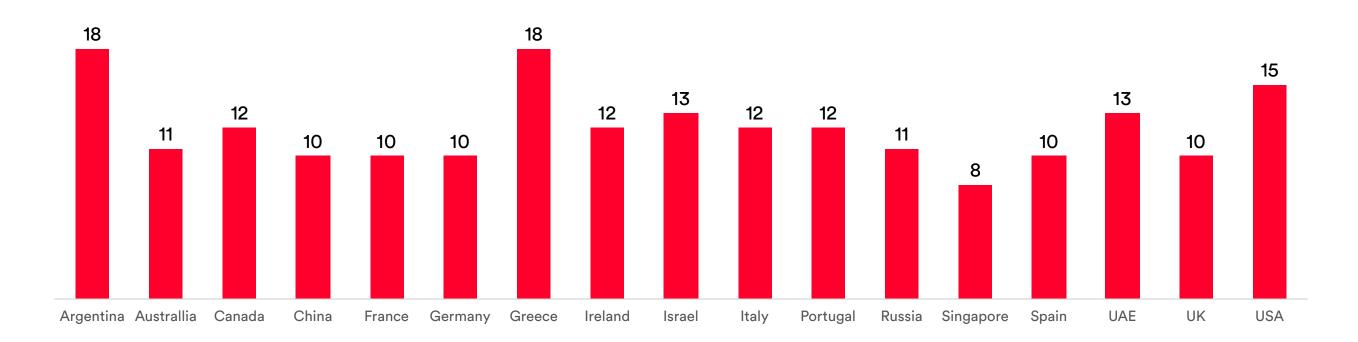
Current design, and resourcing constraints associated with public transport systems, leads to important reliability issues globally. This issue is further compounded in developing markets.

When looked at from an average wait time, users of public transport systems wait up to 18 minutes to be picked-up from a given bus station (in developed markets) and up to 23 minutes in developing markets.

Selected pick-up lateness of public transport systems; developing and developed markets, (minutes)



Developed markets



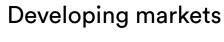
0.67-1.26_{km} ⁽¹⁾

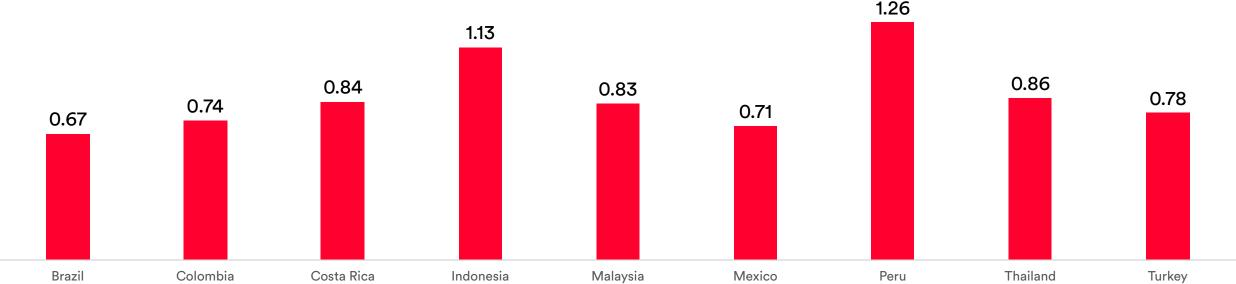


Current design of public transport systems, associated with the urban development of host cities poses challenges to station accessibility.

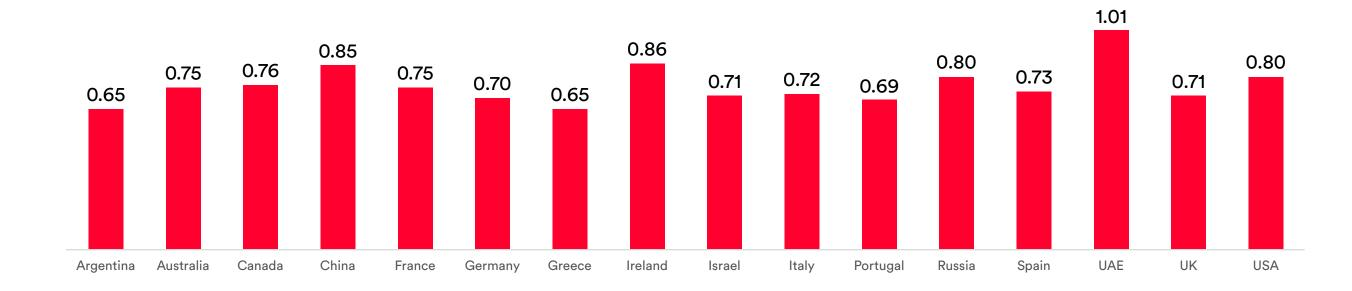
When looked at from a walking distance perspective, users of public transport have to walk up to 1.01km to reach a given station (in developed markets) and up to 1.26km in developing markets.

Selected median walking distance to a pick-up station; developing and developed markets, (KMs)





Developed markets

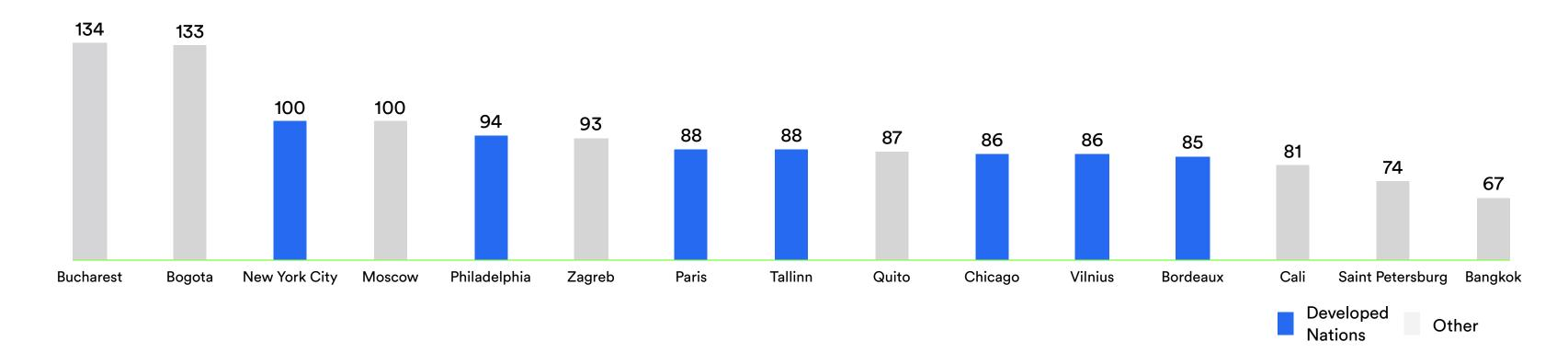




Congestion is a global problem, driving significant societal costs

****7

Number of hours lost in congestion per person, (hours)

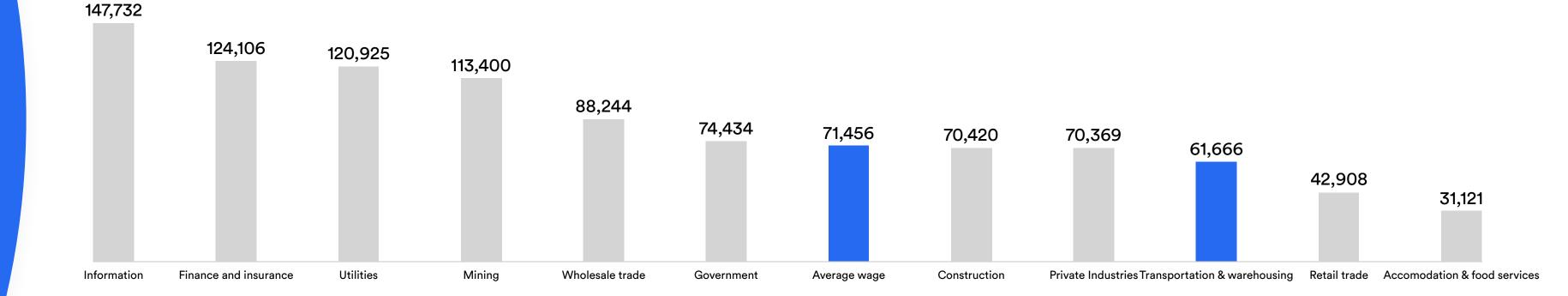


Transport employees wages and salaries are on the lower end of the spectrum



A US survey of transport and warehousing professionals shows a significant pay gap when compared to other industries.

Wages and salary accruals per full-time equivalent employee in the USA in 2020 by industry, (USD)



Environmental Costs



The transport sector is the second highest contributor to CO2 emissions globally on a per capita basis.

The second of th

2 2 -7.9b transport

4 14 ~2.8b industry

~2.7b
building



Key ESG MAIN MILESTONES

Swvl's ESG Strategy >>>

Humanizing the Daily Commute



by obsessing about the well-being of each individual rider

Enabling our Societies



by acting as a responsible societal agent.

Caring for the Planet



by reducing greenhouse gas emissions.



Humanizing the Daily Commute





51%

of Swvl's student customer base are female



99.98%

Accident free rides



~0.64km

Walking distance to a Swvl station

(12% improvement compared to developed markets)



~5.3min

Average lateness across the Swvl network

(50% improvement compared to developed markets)

Enabling our Societies





14.4m

person-hour of congestion reduced



17k

Micro-entrepreneurs generated income from Swvl

Caring for the Planet



~245m



Pounds of CO₂ emission saved

Source (Swvl Data):

1. The definition of access considered as ~8 minutes walk from/to a Swvl station (~0.64KM)

2. Rides that are <5 minutes late from the scheduled time considered as Reliable





of Swvl's student customer base are female



Women undergo a challenging public transportation experience in most markets while seeking economic or educational opportunities.

We are committed to providing women with better access to economic and educational opportunities.

We deliver on this promise daily by ensuring each passenger has a dedicated seat, eliminating crowding on our vehicles, training our captains to the highest courtesy & vigilance standards and ensuring passengers have direct access to a safety hotline with immediate action and effect.



99.98%

Accident Free Rides



Road traffic accidents and fatalities inflict a significant burden on developing economies (the human and economic cost is significant; ~3%* of a given country's GDP on average).

At Swvl, we are committed to eliminating road accidents and fatalities on our rides.

We deliver on this promise daily, through a cutting-edge technology that identifies and picks the most efficient routes, reducing the potential for accidents.

We also invest significant efforts in training and upskilling our 'Captains' (i.e., drivers) to ensure a best-in-class safe and flawless commute experience.

*Sources: World Bank Report on The Macro-Economic And Welfare Benefits of Reducing Road Traffic Injuries in Low-& Middle-Income Countries



~5.3 mins

Lateness across the network

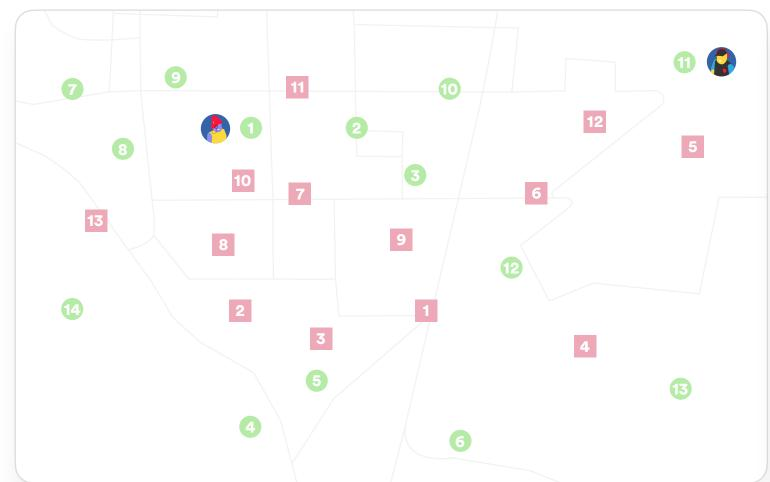


Swvl significantly improves reliability of mass transit in developing markets by reducing lateness at pick-up stations (achieving ~50% improvements compared to developed markets' public transport lateness).

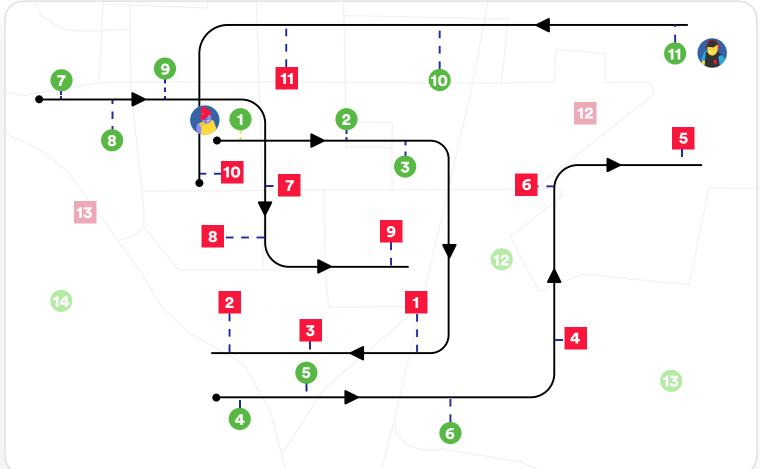
We deliver on this promise through a proprieratry technology that accurately estimates demand (at different points in time) and matches it with the most appropriate supply to create highly reliable and effective networks.

Our networks are further derisked through the assignment of a backup fleet that ensures on time pick-up, even if existing supply fails.

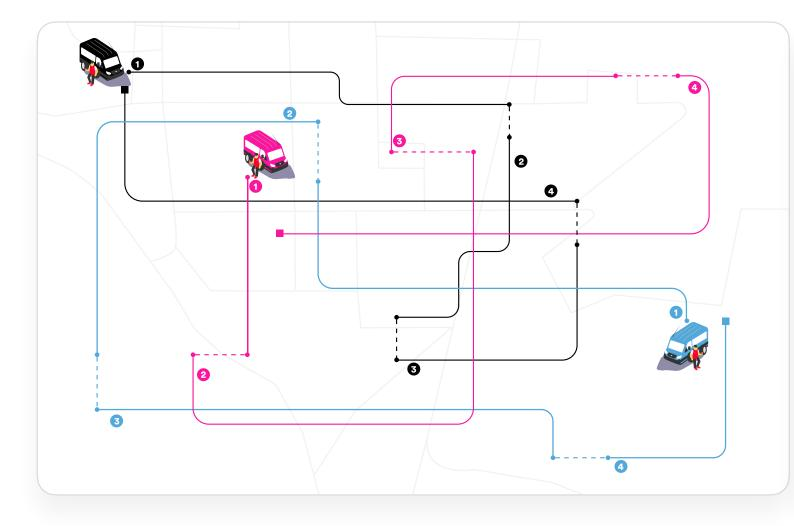
Demand estimation



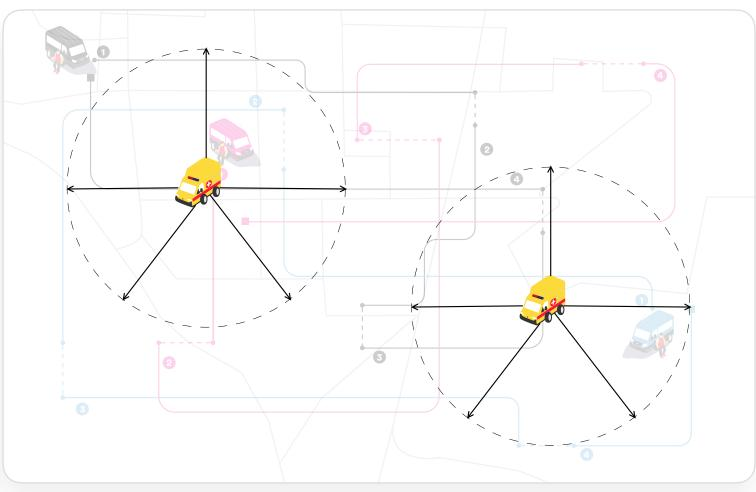
Network design/Route creation



Driver plan creation



Backup management



Note: ~5.3 mins average lateness at a station is specific to the Retail business i.e. commute within a given city. Lateness will vary for Travel / Intercity and Corporate rides.

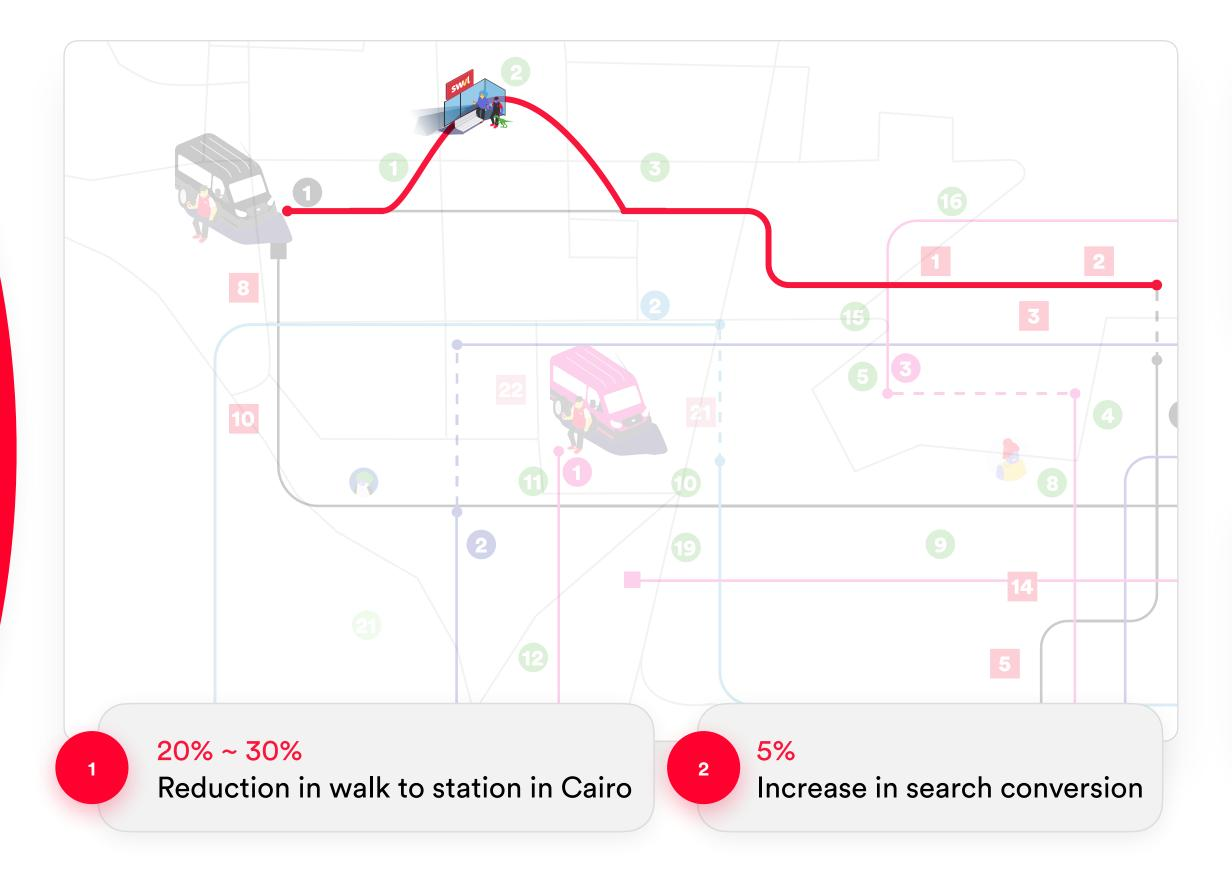
~0.64_{km}

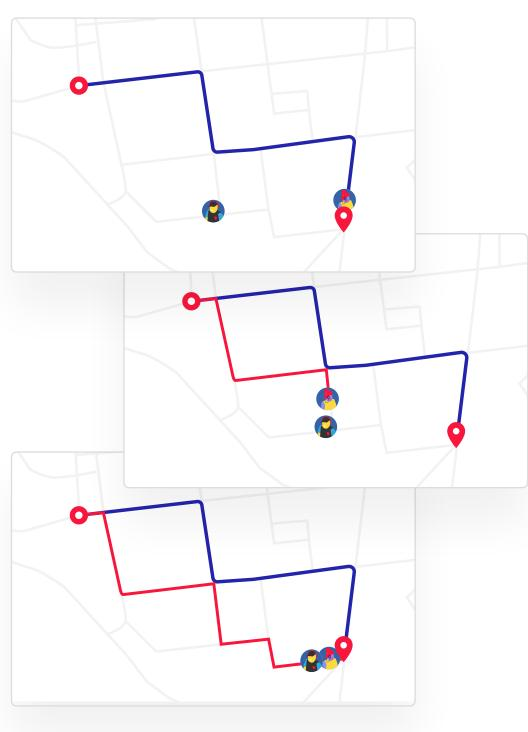
Walking distance to a Swvl bus stop



Swvl significantly improves access to mass transit in developing markets, by reducing walk to station distances.

We deliver on this promise through an inhouse breakthrough technology that enables us to create stations on the fly, and closer to users, catering to more demand while providing a more convenient rider walk to station experience.





Evolution of a route dynamically upon discovering a new rider



14.4m

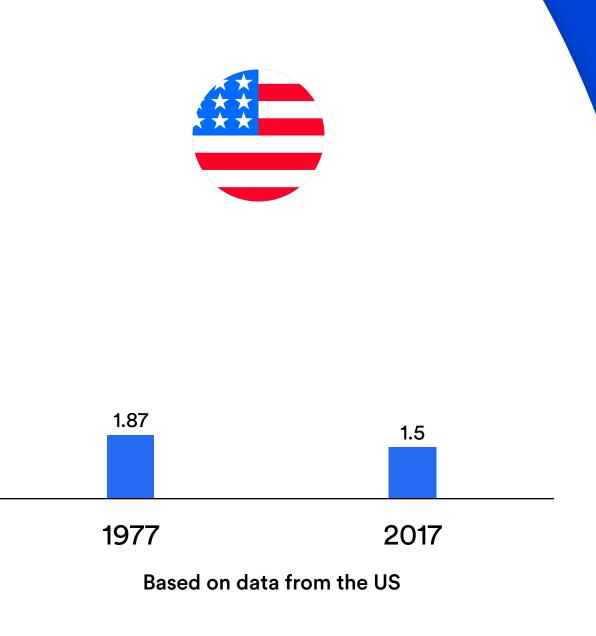
person-hour of congestions reduced




Congestion is largely driven by low (and dropping) vehicle occupancy, compounded by increasing vehicle numbers on a largely static urban infrastructure.

At Swvl, we are committed to reduce congestion and improve productivity.

We deliver on this promise through a technology that enables us to maintain 80-85% utilization across our vehicles, resulting in less buses and cars on the roads.



Car occupancy, passenger per vehicle



Car occupancy, passenger per vehicle





Car occupancy, passenger per vehicle





Swvl actively empowers women across the platform.

In addition to providing a path to "social justice", we are strong believers in financial inclusion.

As such, we are now actively onboarding female captains across our geographies, providing them with economic access and equal opportunities to their male counterparts.



Entrepreneur Captains



"Social equity" runs deep in our DNA and as such, we work tirelessly to ensure our captains earnings are constantly on an upward trajectory.

In addition to our technology that enables higher earnings, our corporate development team introduced a "leasing program" enabling captains to secure affordable loans to buy and run their own buses.

Today this program is live in Egypt, already attracted a first batch of captains, and will be scaled to other geographies by Q4 of 2022.



27k+
Free Essential Trips



During the pandemic, megacities went on partial or complete lockdown.

Transportation became a challenge for people who worked on the frontline and still had to go to their daily jobs.

Given our deep commitment to our operating geographies, we created free-of-charge essential trips to cater to frontline workers and delivered 22K+ trips, getting them back and forth.

Post lockdowns, we utilized our network and bus fleet to help move people to/from vaccination centers with 5K+ free-of-charge trips.





Low-efficiency vehicles, old models, low-vehicle occupancy, poor quality fuel make the transport sector one of the biggest emitters of CO2 & other pollutants and a significant contributor to air and loud noise pollution across major urban countries.





With the undeniable increase of daily commuters and CO2 emissions worldwide, we had to play an essential role in driving the change in the transportation landscape by providing mobility solutions that aid in having fewer vehicles on the roads in crowded megacities across developing markets. So far, we have helped prevent ~245 million pounds of CO2 emissions.





We are committed to reducing our carbon footprint.

As such, we introduced the first batch of EVs in Cairo, and will continue accelerating adoption across our platform.

